

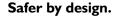
SITE DUMPERS | IT-2ht/3T-Ift/3T-Ist/6T-Ift/6T-Ist/6T-Ihi-viz/7T-Ihi-viz/9T-Ift

Gross engine power: 16.1kW – 55kW Payload: 1000 – 9000kg



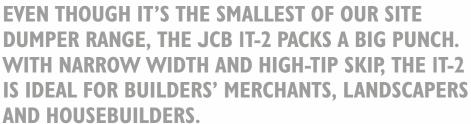
THE INDUSTRY'S SAFEST DUMPER RANGE.

THE LATEST JCB SITE DUMPER RANGE IS A COMPREHENSIVE COLLECTION OF MACHINES DESIGNED TO OFFER INDUSTRY-LEADING LEVELS OF SAFETY. COMPLIANT WITH RULES AND REGULATIONS LIKE ISO 5006:2017 (EARTHMOVING MACHINES – OPERATOR'S FIELD OF VIEW), THESE MACHINES ARE PACKED WITH INNOVATIVE SAFETY FEATURES. AND PEACE OF MIND COMES AS STANDARD; THE ENTIRE RANGE IS BACKED BY JCB'S RENOWNED GLOBAL DEALER AND PARTS NETWORKS, AS WELL AS A TWO-YEAR WARRANTY.



Safety features across the complete range include full width steer column protection, Hi-Viz retractable lap belts along with optional green lap belt LED beacon and Hi-Viz painted hand rails and steps. 6 tonne size models and above include speedometer, initial movement alarm, front camera (excl. 6T-1 Hi-Viz & 7T-1 Hi-Viz), lap belt logic linked to drive (incl. 1T-2). With options of the JCB SiTESAFE cab, white noise reverse alarm, side/rear cameras and object detection system.





- **I.** High-tip design provides additional reach allowing easy spoil ejection into skips and trucks.
 - **2.** Low overall width (< Im with narrow tyres) allows machine to access confined areas and fit through doorways.
 - **3.** Optional LiveLink telematics with machine location and geofencing for security.
 - **4.** Suitable for being towed, providing convenience and reduced transportation costs.



5. All-steel construction, built to withstand the rigours of rental use.

6. High quality, dependable Perkins 16.1kW Stage V/Tier 4 Final engine and Poclain 'Twin Lock' individual wheel motors.

- **7.** Intuitive 'stop and go' pedal controls the hydrostatic drive for ease of use. A park brake button is introduced for extra safety.
- **8.** Safety assured through sequenced two-stage drive inhibit system, with a high-visibility retractable lap belt as standard, giving additional comfort.



6T-I

THE JCB 6T-I INTEGRATES
JCB CORE COMPONENTRY
THROUGHOUT FOR
MAXIMISED EFFICIENCY AND
PERFORMANCE. LOADED
WITH SAFETY FEATURES TO
PROTECT THE OPERATOR
AND YOUR INVESTMENT.

- I. Folding ROPS/FOPS Level II. JCB also offers a folding ROPS frame on machines over 6 tonne payload size. Use of the folding ROPS is site and risk assessment specific, JCB's manufacturer's recommendation is the fitment of FOPS.
- **2.** Optional JCB SiTESAFE cab ensures operator safety and comfort.
 - **3.** JCB EcoMAX 55kW engine does not require after-treatment lowering ownership costs.



6T-I Hi-Viz

EXPANDING THE INNOVATIVE HI VIZ RANGE, THE NEW 6T-I HI VIZ OFFERS INDUSTRY LEADING VISIBILITY, STABILITY AND OPERATOR PROTECTION IN A COMPACT PACKAGE. IDEAL FOR ON HIGHWAY, HOUSE BUILDING AND CIVIL APPLICATIONS.

- **1.** Class-leading visibility; operator has direct line of vision exceeding legislation. Forward visibility is 0.8m x 1m unladen, 1.4m x 1m fully laden.
- **2.** At 2300mm wide, the total width is the same as conventional 6T dumper, with a comparable turning circle, ensures confident operation on highways and compact work sites.
 - **3.** ROPS/FOPS Level II with JCB SiTESAFE cab as standard. Reinforced frame and glass keep the operator safe. Upgraded with lower in-cab noise levels means the operator doesn't require hearing protection.
 - **4.** The innovative chassis design lowers the payload centre of gravity by 16%, increasing machine stability and lowering the risk of overturn.

- **5.** Large single engine service door gives 360 degree access to engine and cooling pack. All daily checks can be carried out from ground level.
 - **6.** JCB EcoMAX 55kW engine does not require after-treatment lowering cost of ownership and increasing productivity.
 - 7. Safety assured through a sequenced two-stage Drive Inhibit System; the operator needs to be sat on the seat with lap belt engaged before driving.
 - **8.** Durable, all steel bodywork construction with robust dual-pin centre joint design; perfect for the rental market.
- **9.** Safety enhanced further through optional features including green LED seatbelt indicator, object detection system and high-visibility painted steps and grab rails.

7T-I Hi-Viz



GREATER VISIBILITY LOWER SKIP DESIGN • DIRECT LINE OF VISION @ Im • 77% BETTER VISIBILITY




GREATER STABILITY LOWER CENTRE OF GRAVITY • WIDER WHEEL TRACK • LONGER WHEELBASE



GREATER PROTECTION REINFORCED FRAME • ROPS & FOPS LEVEL II CAB • IMPACT PROTECTIVE FRONT SCREEN





9T-I



SITESAFE™ OPERATOR ENVIRONMENT

THE JCB SITESAFE™
OPERATOR ENVIRONMENT
OFFERS THE ULTIMATE
COMBINATION OF SAFETY
AND OPERATOR COMFORT.
IT'S AVAILABLE AS AN
OPTION ON OUR 6 AND
9-TONNE SITE DUMPERS,
AND IT'S A STANDARD
FEATURE ON THE 6T-I Hi-Viz
AND THE 7T-I Hi-Viz.

- **I.** Flat glass allows for quick and low-cost replacement.
- **2.** Impact-protective front screen, toughened side and rear glass and reinforced frame for improved protection.
- **3.** Deglazed canopy option retains front screen, ensuring the operator is protected.





- **4.** Detachable for service access and transport. When fitted to a 6 or 7 tonne dumper, overall height remains under 3m.
- **5.** ROPS/FOPS level II cab with integrated protection system. Designed and tested to withstand a front dump impact and side slewing impact from a 13 tonne excavator.*
 - **6.** Both doors have lockback and ajar stays to provide increased ventilation of the operator's environment and improve communication.
 - **7.** Equipped with heater as standard.
 - **8.** Now upgraded with lower in-cab noise levels; no requirement for hearing protection.

^{*}JCB has tested the cab for front dumping impact damage when struck by the flat side of a fully loaded bucket of a 13 tonne excavator at full speed dump and also for side impact damage when struck by the flat side of the same bucket at full speed slew rotation. The testing concluded that neither the cab ROPS/FOPS structure nor front screen encroached into the operator's safe zone (DLV – Deflection Liming Volume) as a result of the impacts.

LIVELINK, WORK SMARTER.

JCB LIVELINK IS AN INNOVATIVE SOFTWARE SYSTEM THAT LETS YOU MONITOR AND MANAGE YOUR MACHINES REMOTELY — ONLINE, BY EMAIL OR BY MOBILE PHONE.

Productivity and cost benefits –

Machine location information can improve fleet efficiency and you may even enjoy reduced insurance costs courtesy of the added security that LiveLink brings.

* Note: Please consult your local dealer for LiveLink availability



Security benefits – Real-time geofencing lets you set operating zones and curfew alerts that tell you when your machinery outside of pre-determined times. Location information helps you store machines safely.

LIVEUCBLINK

VALUE ADDED.

JCB'S WORLDWIDE CUSTOMER SUPPORT IS FIRST CLASS. WHATEVER YOU NEED AND WHEREVER YOU ARE, WE'LL BE AVAILABLE QUICKLY AND EFFICIENTLY TO HELP MAKE SURE YOUR MACHINERY IS PERFORMING TO ITS FULL POTENTIAL.





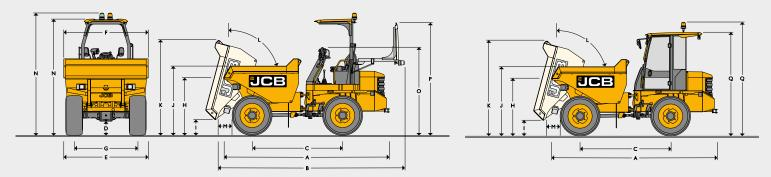
Our Technical Support Service provides instant access to factory expertise, day or night, while our Finance and Insurance teams are always on hand to provide fast, flexible, competitive quotes.

JCB offers comprehensive extended warranties as well as service-only or repair and maintenance contracts. Irrespective of what you opt for, our Maintenance teams around the world charge competitive labour rates, and offer non-obligation quotations as well as fast, efficient insurance repair work.

The global network of JCB Parts Centres is another model of efficiency; with 18 regional bases, we can deliver around 95% of all parts anywhere in the world within 24 hours. Our genuine JCB parts are designed to work in perfect harmony with your machine for optimum performance and productivity.

Note: JCB LIVELINK and JCB extended warranty packages may not be available in your region, so please check with your local dealer.

STATIC DIMENSIONS AND CAPACITIES



STATIC DIMENSIONS AND CAPACITIES									
		IT-2 HT	3T-I FT	3T-I ST	6T-I FT	6T-I ST	6T-1 Hi-Viz FT	7T-1 Hi-Viz FT	9T-I FT
A Overall length	mm	3095	3758	3926	4792	5047	5052	5052	4912
B Overall length (ROPS or FOPS folded)	mm	3403	4192	4360	5023	5280	-	-	5141
C Wheelbase	mm	1500	1950	1950	2480	2480	2940	2940	2680
D Minimum ground clearance	mm	263	206	206	312	312	322	322	359
E Total width (Standard/Narrow tyres)	mm	1106/980	1650	1650	2255	2255	2300	2395	2380
F Skip width	mm	980	1650	1654	2310	2018	2300	2490	2500
G Track width (Standard/Narrow tyres)	mm	850/782	1360	1360	1850	1850	1820	1990	1880
I Height to front lip of skip (untipped)	mm	1134/*2259	1367	1467	1672	1719	1394	1394	1732
H Height to front lip of skip (tipped)	mm	452/*1573	306	856	310	1122	1055	1055	415
J Load over height	mm	1268/*2392	1504	1567	1791	2028	1764	1764	2001
K Height over skip (tipped)	mm	1865/3037	2085	2860	2411	3674	2869	2869	2680
L Skip tip angle	۰	90	75	67	80	70	85	85	80
M Discharge distance front	mm	391	568	548	604	582	516	516	526
Discharge distance side	mm	-	-	319	-	241	-	-	-
Turning radius to outside of skip	mm	2712	5448	4573	5900	5777	5950	6047	6372
Turning radius to outside of tyres	mm	2559	4464	4464	5755	5739	5870	5954	6218
Steering angle (+/–)	degrees	39	30	30	30	30	35	35	30
Oscillation	degrees	15	10.5	10.5	10	10	10	10	10
N Height to top of ROPS (with/without beacon)	mm	2792/2602	3016/2835	3016/2835	3354/3131	3354/3131	-	-	3570/3347
N Height to top of ROPS/FOPS (with/without beacon)	mm	-	-	-	3354/3169	3354/3169	-	-	3570/3385
O Height with folded ROPS	mm	1624	1857	1857	2013	2169	-	-	2319
P Height with folded ROPS/FOPS	mm	-	-	-	2936	2936	-	-	3154
Q Height to top of cab (with/without beacon)	mm	-	-	-	3296/3014	3296/3014	3295/2994	3295/2994	3512/3230

*With high tip mechanism raised.


CAPACITIES									
		IT-2 HT	3T-I FT	3T-1 ST	6T-I FT	6T-I ST	6T-1 Hi-Viz FT	7T-1 Hi-Viz FT	9T-I FT
Payload	kg	1000	3000	3000	6000	6000	6000	7000	9000
Operating weight – ISO6016 full tank of fuel & 75kg operator (ROPS)	kg	1515	2325	2450	4900	5130	-	-	5460
Operating weight – ISO6016 full tank of fuel & 75kg operator (ROPS/FOPS)	kg	-	-	-	4980	5210	-	-	5540
Operating weight – ISO60 I 6 full tank of fuel & 75kg operator (Cab)		-	-	-	5240	5470	5575	5620	5800
Tipping type		Front tip – high tip	Front tip	Swivel tip	Front tip	Swivel tip	Front tip	Front tip	Front tip
Skip capacity (fluid)	1	307	1050	930	1974	1615	1840	2015	2435
Skip capacity (struck)	1	454	1420	1237	2537	2514	2760	3030	3735
Skip capacity (heaped)	1	554	1723	1615	3191	3149	3190	3520	4531

ENGINE										
		IT-2 HT	3T-I FT	3T-I ST	6T-I FT	6T-I ST	6T-1 Hi-Viz FT	7T-1 Hi-Viz FT	9T-I FT	
Engine model		Perkins 403J.11		a D1703			JCB EcoMAX			
Capacity	СС			647			4400			
Aspiration		Naturally Aspirated	Naturall	y Aspirated			Turbocharged			
Cylinders		3	3				4			
Max. gross power to SAE J1995/ISO 14396	kW (hp)	16.1 (21.6)	27.4	F (36.8)	55 (74)					
Max. torque	Nm	66.8	1	11.7			400			
Emissions compliance		EU Stage V / Tier 4 Final	EU S	itage 3A			EU Stage 3B / Tier 4 Final			
TRANSMISSION										
TIME TO THE TOTAL THE TOTAL TO THE TOTAL TOT		IT-2 HT		3T HYDROSTATIC	6T		7T		9T	
Туре		Hydrostatic pump to 4 hydraulic wheel motors		atic motor via transfer box to front and rear axles			Powershuttle			
Tyre size		$255 / 75 \times 15.3 \times 8$ ply (option 7.0×12 narrow tyre	e)	295 / 80 x 15.3 (10 ply)		405–70–20	I4PR	į	600–60–22.5 16PR	
Drive		Hydrostatic I/I		/ 2 (High and low range – forward and reverse) drostatic – permanent 4WD	4 / 4 Forward and reverse – permanent 4WD					
Max. travel speed (unladen) 1st gear	mph (kph)	7.4 (11.9)		5.0 (8) - Tortoise	3.1 (5.0)		2.8 (4.5)		2.8 (4.5)	
Max. travel speed (unladen) 2nd gear	mph (kph)	-		13.7 (22) - Hare	5.0 (8.1)		4.7 (7.5)		4.7 (7.5)	
Max. travel speed (unladen) 3rd gear	mph (kph)	-		-	9.4 (15.2)		8.8 (14.1)		8.8 (14.1)	
Max. travel speed (unladen) 4th gear	mph (kph)	-		-	15.9 (25.6))	15.3 (24.7)		15.3 (24.7)	
ELECTRICAL SYSTEM										
ELECTRICAL SISTEM		IT-2 HT		3T HYDROSTATIC	6T		7T		9T	
System voltage	٧	11 2111			12		,,,		,,	
Alternator output	A	40		60	12		95			
Battery capacity	Ah	80		80			110			
SERVICE FILL CAPACITIES										
		IT-2 HT		3T HYDROSTATIC	6T		7T		9T	
Hydraulic tank	1	28		35			60			
Fuel tank		30		35			65			

BRAKING			
	IT-2 HT	3T	6T-1. 7T-1 & 9T-1
Working brake	Hydrostatic dynamic braking on rear wheel motors	Multi-plate in-board oil immersed discs on front axle	Foot brake-oil immersed discs on front/rear
Parking brake	Hydrostatic dynamic braking on rear wheel motors	Over centre handbrake-oil immersed discs on front axle	Over centre parking brake-dry disc on gearbox

OPTIONS						
	IT-2	3T-1	6T-1	6T-1 Hi-Viz	7T-I Hi-Viz	9T-1
Folding ROPS frame (site and risk assessment dependent on 6T-1 & 9T-1 models, JCB recommends FOPS fitment)	•	•	+			+
Folding ROPS/FOPS Lvl II frame			•			•
Plastic yellow ROPS/FOPS roof cover			+			+
JCB SiTESAFE Cab (ROPS/FOPS Level II) with heater and protective front screen			+	•	•	+
JCB SITESAFE Canopy (ROPS/FOPS Level II) with protective front screen			+		+	+
Front screen guard			+	+	+	+
Reversing alarm	•	•	•	•	•	•
White noise reversing alarm	+	+	+	+	+	+
Dual circuit braking			•	•	•	•
Speedometer			•	•	•	•
Tie-down and lifting points	•	•	•	•	•	•
Lap belt (high-visibility orange, emergency locking retractor)	•	•	•	•	•	•
Amber rotating beacon	•	•	•	•	•	•
LED amber beacon	+	+	+	+	+	+
LED green beacon with lap belt indicator (Note: not linked to engine start)	+	+	+	+	+	+
Start-inhibit seat switch		•				
Sequenced drive inhibit system; drive linked to seat switch and lap belt engagement	•		•	•	•	•
Audible alarm on initial machine movement – Horn sounds twice.	•		•	•	•	•
Skip raised audible alarm (Body up indicator)			+	+	+	+
Seat adjustment: fore/aft, operator weight, back angle	•	•	•	•	•	•
Tow hitch			+	+	+	+
Recovery hitch		•	•	•	•	•
Full width steer column protection	•	•	•	•	•	•
CESAR Datatag security	•	•	=		•	-
Traction tyres	•	•	•	•	•	•
Narrow tyres (7.00 x 12)	+					
High visibility safety paint for steps and handrails	+	+	+	+	+	+
Rear view mirrors	+	+	+	+	+	+
Front and rear LED work lights		+	+	+	+	+
Three-speed-only restriction			+	+	+	+
Object detection system (requires front camera fitment)			+	+	+	+
Front camera (compliant with ISO 5006:2017)			•	+	+	•
Side/Rear Cameras (requires front camera fitment)			+	+	+	+
Road lights	+	+	+	+	+	+
iveLink telematics	+	+	+	+	+	+
Flexible steps			+	+	+	+
Rental ready decals - clear skip sides	+	+	+	+	+	+
Front bumper bar	+					

- Standard
- + Option
- UK only
- ◆ Cab only option



ONE COMPANY, OVER 300 MACHINES.

Your nearest JCB dealer

Site Dumpers

| T-2нт/3T-1гт/3T-1sт/6T-1гт/6T-1sт/6T-1ньиz/9T-1гт Gross engine power: 16.1kW — 55kW Payload: 1000 — 9000kg

JCB Sales Limited, Rocester, Staffordshire, United Kingdom ST14 5JP.
Tel: +44 (0)1889 590312 Email: salesinfo@jcb.com
Download the very latest information on this product range at: www.jcb.com

©2009 JCB Sales. All rights reserved. No part of this publication may be reproduced, stored in a retrieval system, or transmitted in any form or by any other means, electronic, mechanical, photocopying or otherwise, without prior permission from JCB Sales. All references in this publication to operating weights, sizes, capacities and other performance measurements are provided for guidance only and may vary dependant upon the exact specification of machine. They should not therefore be relied upon in relation to suitability for a particular application. Guidance and advice should always be sought from your JCB Dealer. JCB reserves the right to change specifications without notice. Illustrations and specifications shown may include optional equipment and accessories. The JCB logo is a registered trademark of JC Bamford Excavators Ltd.







9999/6086 en-GB 06/19 Issue II