

MINI EXCAVATOR | 15c-1/16c-1/18z-1/19c-1/19c-1 PC



Transport weight: 1479-1868kg Net engine power: 10.8kW



THE NEW GENERATION I-2 TONNE COMPACT EXCAVATOR RANGE FROM JCB ENCOMPASSES FIVE MODELS INCLUDING FOUR CONVENTIONAL TAILSWING AND ONE ZERO TAILSWING MODEL.

There are two lightweight Conventional Tailswing models, the 15C and 16C. These are ideally suited to being towed behind a van or pickup. The 15C is a standard specification, fixed undercarriage model driven by a gear pump offering single speed tracking. The transport weight of the 16C at 1674kg with a cab is enhanced with a retracting undercarriage, two speed tracking and a variable displacement pump.

The 18Z is a zero tailswing model, offers the same performance features as the 16C, but in a zero tailswing package, facilitating work in tight environments such as footways and in between buildings. This helps to reduce risk of damage both to the machine and the workspace.

The 19C shares the same compact footprint as the rest of the range, however has greater tearout and lift capacity for customers carrying with greater requirements. There is also the option of a 1344mm dipper offering greater reach and dig depth.

The 19C PC has additional operating features offering customers an enhanced operating experience. Features such as Electro Proportional Control, Auto Kickdown, travel motors as well as the option of a hydraulic quick hitch, additional auxiliary lines and adjustable auxiliary flows are available.



CHOOSE TOUGH.

THE NEW GENERATION JCB MINI EXCAVATORS HAVE BEEN DESIGNED AND BUILT TO WITHSTAND THE TOUGHEST OF JOB SITES. WITH LONG-LASTING COMPONENTS AND EASY, COST EFFECTIVE REPAIRS, THEY PROVIDE MINIMUM DOWNTIME AND MAXIMUM PROFITS.

Designed to last.

1 Full width rear cast counterweight gives full protection against site damage.

All hydraulic components are assembled within a hydraulic clean room and go through multi-stage hot tests and oil detection processes to ensure reliability.

Improved dig end pins with ARCO coating protects pins against corrosion, helping towards reduced cost of ownership.

State of the art manufacturing processes to achieve ultimate build quality, reliability, durability, service life and machine uptime. Our in-house paint process is a case in point, guaranteeing quality and lasting protection.

The standard* heavy-duty kingpost optimises service life and lowers the cost of ownership due to the durable re-bushable pivots. *Excluding the 15C-1.

4 The top mounted boom ram reduces the risk of damage on site, for instance when loading dumpers.

 Hoses are routed through the boom, dipper and kingpost for ultimate durability. All five models use
O-ring faced seal hydraulics which provides excellent sealing capabilities.











CHOOSE **TOUGH**

Strong and durable.

• The 18Z is JCB's first zero tailswing model within its class, it protects the machine and surrounding environment from accidental damage.

Z Solid cast rear door for maximum impact resistance compared to glass reinforced plastic.

Three single flanged bottom rollers allied with short pitch tracks ensures a smooth ride. Long pitch rubber or steel tracks are optional for more arduous applications.

 The strong, durable H frame undercarriage provides rigid support with an open design allowing spoil to fall readily preventing excessive componentry wear.

For ultimate rigidity, the extending undercarriage beams are constructed from 25mm solid steel plate*.

*15c-1 has a fixed undercarriage.









CHOOSE EASY.

MOST JOBS ARE HARD ENOUGH WITHOUT THE ADDED STRESS OF DIFFICULT AND FREQUENT SERVICING, HARD TO REACH CLEANING AND OF COURSE UNCOMFORTABLE OPERATING CONDITIONS. THAT'S WHY WE'VE JUST MADE THEM EASY.



Making life easy.

Easy pre-start checks allows you to check fluid oil levels whilst an analogue hour meter gives you quick and easy viewing without having to turn the machine on.

Standard two speed tracking is operated by a button on the dozer. Auto kick-down is standard on the 19C-1 PC and optional on the 16C-1, 18Z-1 and 19C-1.

New right hand positioned panel with easy button functions, easy to read indicators and warnings allow the operator to always be aware of the machines status as well as potential risks.

Electro proportional control as standard on the I9C-I PC enables new finer control through an auxiliary thumb switch to allow for precision control of attachments.







CHOOSE **EASY**

Supporting productivity.

4 180° opening service door to access all cleaning and maintenance points with a separate, daily checks door.

• Our hydraulic system allows you to travel in a straight line at the same time as selecting excavator functions, increasing productivity.

Spacious cab with large door entry, excellent visibility and intuitive controls. 24% bigger than the previous model. Easily accessible external lockable fuel tank provides extra security.











CHOOSE SIMPLE.

DESIGNED TO SIMPLY GET ON WITH WORKING, THE NEW GENERATION MINIS ARE ALL DESIGNED WITH YOUR PROFITS IN MIND. WITH A SIMPLE, CLASSIC DESIGN, LOW COST MAINTENANCE AND EASY REPAIRS EQUALS MACHINES TAILORED TO YOUR NEEDS, WHY CHOOSE ANYTHING ELSE?

> Bucket rotation is a huge 201°, offering great spoil retention during truck loading, providing total versatility. Dipper lengths are 950mm, 1100mm and 1344mm.

User-friendly environment.


1 Large glass area gives increased visibility. 70/30 split line and clear joining split gives perfect visibility down to the dozer blade.


Flat glass which is easier to replace and more cost effective than curved options, with the added benefit of sun reflecting tinted glass for operator comfort.

The new range boasts new instrumentation, the I9C-I PC has the added benefit of an integrated membrane switch immobiliser pad.

Improved 2 speed heater with three multipositioned vents for ultimate operator comfort.











Ultimate convenience.

Graphite impregnated bushes with industries lowest greasing intervals of 500 hours, means no need for daily greasing.

Hydraulic connections reduced along with hose length reductions and combined control valves; all deliver improved hydraulic efficiency and reduced component complexity.

Premium or rental specifications to help choose the right machine. Zero tailswing or Conventional tailswing plus cab or canopy options across the range. Reduced minimum front swing radius for a compact machine that can tuck up to work in the tightest of conditions without compromise to load over height.









CHOOSE QUICK.

WHEN TIME IS MONEY AND GETTING FROM THE LAST JOB TO THE NEXT JOB QUICKER IS A HUGE ADVANTAGE, THE NEW GENERATION MINIS DON'T HANG ABOUT. QUICK CLEANING, TRANSPORTING AND ATTACHMENT CHANGES ALL ADD UP TO BIGGER PROFITS FOR YOU.



Ultimate versatility.

 Industry standard bucket centres and pin sizes (30mm) for maximum attachment versatility.

E Factory ready manual or hydraulic quick hitch (model specific) allows the operator to switch between attachments quickly and safely.

Choose from JCB's range of specially designed attachments. They provide ultimate performance, full JCB warranty compliance, and optimum fit and operation. Dual hydraulic flow is available as an option.







Low cost of ownership.

A New dig end geometry allows the machines to load dumpers without the need to re-position speeding up arduous jobs on site.

5 Sloping undercarriage track legs gives minimal soil retention and enables fast cleaning.

The new dozer geometry allows the blade to become free of material build up. With easy to use swing out dozer wing extensions, there's no need for any tools for operation.

* Not applicable for the 15c-1

No daily greasing with easy to access maintenance and cleaning means quicker turnaround times. B With low operating weights, each machine can be easily towed to wherever they're needed.

I 10 tie down and lifting points ensure compliant, speedy machine transportation.














SAFE & SECURE.

WORKING QUICKER IS ALSO ABOUT WORKING SMARTER. AS WORKING CONDITIONS BECOME MORE AND MORE RESTRICTED, SAFETY BECOMES MORE AND MORE IMPORTANT. JCB HAS ALWAYS BEEN AT THE FOREFRONT OF SITE SAFETY AND PROVIDES INNOVATIVE WAYS TO IMPROVE IT.



Work smart.

1 The new cabs are fully ROPS and FOPS compliant, for increased protection laminated glass is available as an option.

All services, including tracking and dozer, are isolated when the control pod is raised as an additional safety precautionary measure.

Lift overload audible warning system on the 19c-1 PC ensures maximum stability and safety when working efficiently.

A lockable internal toolbox provides safe tool stowage on all models.

Optional operator presence and seat belt isolation switches for increased on site safety.







SAFE & SECURE

Safely does it.

Optimum seat position with large glass area and bodywork design combine to give excellent all round visibility for increased on site safety. As a result, all models do not require mirrors to meet EU regulations.

I JCB's unique 2GO system gives an additional layer of safety meaning all controls are fully isolated unless the 2GO button is activated.

For increased safety, there is a Thatcham approved immobiliser*, eliminating the possibility of an unauthorised start. Having the software system Livelink and Datatag* on the minis, will allow you to set a geofence and machine working restrictions.

A key benefit of the Livelink and immobiliser combination is the remote pin code management system, which allows you to remotely authorise or deny the usage of the machine. Up to 14 individual pin codes can be programmed into the system, offering the option to customise operator preferences by embedding a separate auxiliary mode in each code.

* Region specific.









LIVELINK, WORK SMARTER.

LIVELINK IS AN INNOVATIVE SOFTWARE SYSTEM THAT LETS YOU MANAGE JCB MACHINES REMOTELY – ONLINE, BY EMAIL OR BY MOBILE PHONE. ACCESS EVERYTHING FROM MACHINE ALERTS TO HISTORY INFORMATION, WITH ALL DATA STORED AT A SECURE CENTRE.

Productivity and cost benefits

By providing information like machine location, Livelink can help improve efficiency and perhaps even reduce insurance costs.





Maintenance benefits

Manage machine maintenance easily – accurate hours monitoring and service alerts improve maintenance planning, while real-time location data helps you manage your fleet. Critical machine alerts and maintenance history records are also available.





Security benefits

Livelink's real-time geofencing alerts tell you when machines move out of predetermined zones, and real-time curfew alerts inform you of unauthorised usage. Further benefits include real-time location information, advanced ECU matching (pairs Livelink with the immobiliser or ECU), and PIN code management (to remotely authorise usage – perfect for plant hire).



VALUE ADDED.

JCB'S WORLDWIDE CUSTOMER SUPPORT IS FIRST CLASS. WHATEVER YOU NEED AND WHEREVER YOU ARE, WE'LL BE AVAILABLE QUICKLY AND EFFICIENTLY TO HELP MAKE SURE YOUR MACHINERY IS PERFORMING TO ITS FULL POTENTIAL.



• Our Technical Support Service provides instant access to factory expertise, day or night, while our Finance and Insurance teams are always on hand to provide fast, flexible, competitive quotes.

The global network of JCB Parts Centres is another model of efficiency; with 16 regional bases, we can deliver around 95% of all parts anywhere in the world within 24 hours. Our genuine JCB parts are designed to work in perfect harmony with your machine for optimum performance and productivity.



CB Assetcare offers comprehensive extended warranties and service agreements, as well as service-only or repair and maintenance contracts. Irrespective of what you opt for, our maintenance teams around the world charge competitive labour rates, and offer non-obligation quotations as well as fast, efficient insurance repair work.

Manufacturing Facilities

- Dealers
- Parts Distribution Centres

Note: JCB LIVELINK and JCB ASSETCARE may not be available in your region, so please check with your local dealer.



15C-1/16C-1/18Z-1/19C-1/19C-1 PC MINI EXCAVATOR **15**

STATIC DIMENSIONS



Mad	chine model		15c-1	16c-1	18z-1	19c-1	19C-1 PC
А	Sprocket idler centres	mm	1022	1218	1218	1218	1218
В	Track length on ground	mm	1030	1220	1220	1220	1220
С	Undercarriage overall length - rubber	mm	1378	1578	1578	1578	1578
	Undercarriage overall length - steel	mm	1378	1578	1578	1578	1578
D	Kingpost clearance	mm	409	409	409	409	409
Е	Tailswing radius	mm	1103	1103	685	1103	1103
F	Overall width of superstructure	mm	996	996	996	996	996
G	Height over cab	mm	2324	2324	N/A	2328	2328
	Height over canopy	mm	2342	2342	2340	2345	2345
Н	Ground clearance	mm	162	162	162	162	162
1	Track gauge - retracted/extended	mm	750	750-1110	750-1110	750-1110	750-1110
J	Width over tracks / rubber / steel - retracted	mm	980	980	980	980	980
	Width over tracks / rubber / steel - extended	mm	N/A	1330	1330	1330	1330
К	Transport length	mm	3860	3860	3547	3860	3862
L	Track height	mm	367	367	367	367	367
Μ	Counterweight clearance	mm	434	434	434	434	434

ENGINE		
Machine model		15c-i, 16c-i, 18z-i, 19c-i, 19c-i pc
Model		403D-07
Fuel		Diesel
Cooling		Water cooled
Gross power ISO 14396	kW	II.7 @ 2550 rpm
Net power	kW	10.8 @ 2550 rpm
Max. torque ISO 14396	Nm	45.6 @ 2000 rpm
Displacement	СС	762
Gradeability	degrees	35°
Starter motor	kW	1.2
Battery	volt / amps	12V / 65AH
Alternator	amps (aircon)	60

UNDERCARRIAGE														
Machine model	- L	5c-i	16c-1	18z-1	19c-1	19C-1 PC								
	F	ixed	Retractable	Retractable	Retractable	Retractable								
No. of bottom rollers		3	3	3	3	3								
Track width rubber m	ım 2	230	230	230	230	230								
Track width steel m	nm 2	230	230	230	230	230								
Travel speed – low k	ph :	2.0	2.4	2.4	2.4	2.4								
Travel speed – high k	ph N	N/A	4.1	4.1	4.1	4.1								
Tractive effort	N I	1.5	11.5	13.2	13.2	13.2								

HYDRAULIC SYSTEM													
Machine model		15c-i	16c-1	18z-1	19 _{C-1}	19C-1 PC							
Pump	СС	10	18	18	18	18							
Nominal output @ 2000rpm	lpm	25	36	36	36	36							
Excavator/track main relief pressure	bar	205	205	235	235	235							
Slew main relief pressure	bar	205	205	167	167	167							
Auxiliary hydraulic pressure (Aux 1)	bar	200	200	200	200	200							
Auxiliary hydraulic pressure (Aux 2)	bar	N/A	N/A	N/A	N/A	200							
Auxiliary hydraulic flow (Aux 1)	lpm	25	32	32	32	32							
Auxiliary hydraulic flow (Aux 2)	lpm	N/A	N/A	N/A	N/A	32							
Hydraulic pump		Gear	Piston	Piston	Piston	Piston							

I5C-I/I6C-I/I8Z-I/I9C-I/I9C-I PC MINI EXCAVATOR SPECIFICATION

WEIGHTS													
Machine model		150	-1	16c	-1	18z-1	1 9 c	-1	19c-1	I PC			
		Canopy	Cab	Canopy	Cab	Canopy	Canopy	Cab	Canopy	Cab			
Operating weight*	kg	1554	1664	1639	1749	1749	1830	1910	1863	1943			
FOPS (Falling Object Protective Structure) guard	N/A	15	N/A	15	N/A	N/A	15	N/A	15				
Steel tracks	81	81	81	81	81	81	81	81	81				
Long dozer	kg	9	9	9	9	9	9	9	9	9			
Mechanical quickhitch	kg	14	14	14	14	14	14	14	14	14			
Hydraulic quickhitch (without hoses)	kg	N/A	N/A	N/A	N/A	N/A	N/A	N/A	24	24			
Gravemaster dipper	kg	N/A	N/A	N/A	N/A	N/A	N/A	N/A	5	5			
Shipping weight**	kg	1460	1570	1545	1655	1655	1736	1816	1769	1849			
Ground bearing pressure (rubber tracks)	0.33	0.33	0.35	0.36	0.33	0.35	0.36	0.36	0.37				
Ground bearing pressure (steel tracks)	kg/cm²	0.35	0.35	0.36	0.38	0.35	0.36	0.38	0.38	0.39			
Transport weight (operator weight - 75kg)	1479	1589	1564	1674	1674	1755	1835	1788	1868				

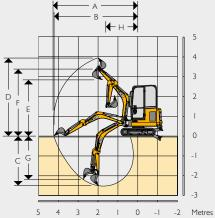
*Operator weight to ISO 6016 including cab/canopy, rubber tracks, 950 dipper (15C-1, 16C-1, 19C-1 & 18Z-1), 1100 dipper (19C-1 PC), 300mm bucket, full tanks and a 75kg operator. **Shipping weight to ISO 6016 is mass of the base machine without operator, with fuel level at 10% of tank capacity.

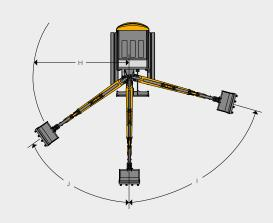
SERVICE CAPACITIES	SERVICE CAPACITIES														
Machine model		15c-1	16c-1	18z-1	19c-1	19C-1 PC									
Fuel tank	ltr	18.5	18.5	20.5	18.5	18.5									
Engine coolant	ltr	Canopy model: 4.2 Cab model: 4.7	Canopy model: 4.2 Cab model: 4.7	Canopy model: 4.2	Canopy model: 4.2 Cab model: 4.7	Canopy model: 4.2 Cab model: 4.7									
Engine oil	ltr	2.5	2.5	2.5	2.5	2.5									
Hydraulic system	ltr	28	28	28	28	28									
Hydraulic tank	ltr	15	15	15	15	15									

OPERATOR ENVIRONMENT						
Machine model		15c-1	16C-1	18z-1	19c-1	19C-1 PC
Cab/canopy height	mm	347 / 364	347 / 364	na / 2347	347 / 364	347 / 364
Cab/canopy height with FOGS guard LEVEL 1	mm	1366 / 1364	366 / 364	na / 2347	1366 / 1364	1366 / 1364
Cab/canopy length with FOGS guard LEVEL 1	mm	1236 / 1427	236 / 427	1107	1236 / 1427	1236 / 1427
Cab/canopy length	mm	1202 / 1427	1202 / 1427	1107	1202 / 1427	1202/1427
Cab/canopy width	mm	976 / 978	976 / 978	978	976 / 978	976 / 978

DOZER						
Machine model		15c-1	16c-1	18z-1	19 _{C-1}	19C-1 PC
Dozer length (STD) centre of boss	mm	787	787	787	787	787
Max. height above ground	mm	239	239	239	239	239
Dig depth below ground	mm	225	225	225	225	225
Approach angle	degrees	25.3	25.3	25.3	25.3	25.3
Width (without wings)	mm	980	980	980	980	980
Width (with wings)	mm	N/A	1340	1340	1340	1340
Height	mm	234	234	234	234	234

WORKING RANGE





			15с-1/ 16с-1 (950mm Dipper)	15c-1/ 16c-1 (1100mm Dipper)	18z-1 / 19c-1 / 19c-1 PC (950mm Dipper)	18z-1 / 19c-1 / 19c-1 PC (1100mm Dipper)	16c-1, 18z-1, 19c-1, 19C-1PC (1344mm Gravemaster Dipper)
	Boom length	mm	1800	1800	1800	1800	1800
А	Max. digging reach	mm	3899	4043	3899	4043	4247
В	Max. digging reach on ground	mm	3834	3981	3834	3981	4220
С	Max. digging depth – dozer up	mm	2271	2421	2271	2421	2665
	Max. digging depth – dozer down	mm	2426	2576	2426	2576	2819
D	Max. digging height	mm	3556	3667	3556	3667	3847
Е	Max. dump/load-over height	mm	2598	2637	2598	2637	2818
F	Max. height to dipper nose pivot pin	mm	3116	3154	3116	3154	3335
G	Max. vertical wallcut depth	mm	1933	2139	1933	2139	2375
Н	Min. front swing radius (no offset)	mm	1488	1517	1488	1517	1565
	Min. front swing radius (fully offset)	mm	7	1196	7	1196	1236
1	Boom swing left	degrees	75°	75°	75°	75°	75°
J	Boom swing right	degrees	55°	55°	55°	55°	55°
	Bucket rotation	degrees	201°	201°	201°	201°	201°
	Dipper rotation	degrees	126°	126°	126°	126°	126°
	Bucket tearout (power position)	kΝ	15.6	15.6	18	18	18
	Dipper tearout	kΝ	8.8	7.9	10.1	9.1	7.9
	Slew speed	rpm	7.9	7.9	7.9	7.9	7.9

SPECIFICATION I5C-I/I6C-I/I8Z-I/I9C-I/I9C-I PC MINI EXCAVATOR

Auxiliary vent

EQUIPMENT											
Machine model	15c-1	16C-1	18z-1	19c-1	19C-1 PC	Machine model	15c-1	16c-1	18z-1	19C-1	19C-1 PC
SERVICE AND MAINTENANCE						PROTECTION AND SAFETY					
Beacon ready kit	•	•	•	•	•	ROPS, TOPS & FOGS certified canopy	•	•	•	•	•
Single element air cleaner	•	•	•	•	•	ROPS & TOPS certified cab	+	+		+	+
500 hours dig end greasing intervals	•	•	•	•	•	Internal lockable toolbox	•	•	•	•	•
Grease gun & cartridge	+	+	+	+	+	Protected boom work light	+	•	•	•	•
Toolkit	+	+	+	+	+	2GO hydraulic isolation	•	•	•	•	•
Automatic glow plug					+	Cesar Data Tag (UK ONLY)	•	•	•	•	•
						Battery isolator (Europe)	•	•	•	•	•
TRACKS AND UNDERCARRIAGE						Rotating beacon	+	+	+	+	+
230mm short pitch rubber tracks	•	•	•	•	•	Seat belt engaged green beacon	+	+	+	+	+
Two speed tracking		•	•	•	•	LiveLink	+	+	+	+	+
Retractable undercarriage		•	•	•	•	Pin pad immobiliser	+	+	+	+	+
Extendable dozer blade		•	•	•	•	Key immobiliser	+	+	+	+	
Heavy duty recoiled tracked tensioners		•	•	•	•	Polycarbonate front screen protection	•	•	•	•	•
, ,						Boom LED worklight & guard	+	+	+	+	+
230mm long pitch rubber tracks		+	+	+	+	FOGS guard level 1	+	+	•	+	+
230mm steel tracks		+	+	+	+	White noise travel alarm	+	+	+	+	+
Long dozer blade	+	+	+	+	+						
Auto kick down track motors		+	+	+	•	EXTERNAL EQUIPMENT	0.50	050	050	050	
						Standard dipper (mm)	950	950	950	950	1100
OPERATOR STATION						Dipper options (mm)	1100	1100	1100	1100	950/1344
LED worklights		+	+	+	+	Tie down points	•	•	•	•	•
Full audio visual warning systems	•	•	•	•	•	LED beacon	+	+	+	+	+
Full control isolation	•	•	•	•	•	Halogen work lights	+	+	+	+	+
I 2 volt power socket	•	•	•	•	•	Heavy duty kingpost	+	•	•	•	•
ISO servo controls	•	•	•	•	•	Exterior mirrors	+	+	+	+	+
Static seat	•	•	•	•	•	Full bucket range	+	+	+	+	+
Electro-proportional thumb controlled dual flow auxilary					+	Mechanical quick hitch	+	+	+	+	+
Dual pattened controls (ISO/SAE changeover)	+	+	+	+	+	Hydraulic quick hitch					+
Fabric suspension seat	+	+		+	+	Thumb ready dipper	+	+	+	+	+
Vinyl suspension seats	+	+	+	+	+	STANDARD •					
LED interior lights		+		+	+						
Sunblind	+	+	+	+	+	OPTIONAL +					
Fire extinguisher	+	+	+	+	+						
Track lever pedals	+	+	+	+	+						
Full radio kit	+	+		+	+						
HYDRAULICS											
Hydraulic slew travel lock	•		•	•	•						
Single acting auxillary circuit	•	•	•	•	•						
Variable displacement pump		•	•	•	•						
Straight line travel circuit	•	•	•	•	•						
-	•	•	•	•							
ORFS hydraulics											
Quick release auxillary couplers	•	•	•	•	•						
Double acting auxilaries	+	+	+	+	+						

•

LIFT CAPACITIES	S – STANDARD	DOZER. 230MM	1 RUBBER TRA	CKS. 950MM	DIPPER. NO AT	TACHMENTS													I5C-I
Load Point		1.5	im			2.0	0m			2.	5m			3.	0m			3.5m	
	Ē	÷	l.	Ē	Ē		Ē	÷		Ē			Ē	Ē		÷	÷	il Ö	
Height	Dozer Up	Dozer Down	Over Side	Dozer Up	Dozer Down	Over Side	Dozer Up	Dozer Down	Over Side	Dozer Up	Dozer Down	Over Side	Dozer Up	Dozer Down	Over Side	Dozer Up	Dozer Down	Over Side	Distance
m	kg	kg	kg	kg	kg	kg	kg	kg	kg	kg	kg	kg	kg	kg	kg	kg	kg	kg	mm
2.5							307	323	298							284*	372	202*	2500
2.0							311	334	298	260*	360	190*				232*	360	168*	3000
1.5	379*	508		432	472	360*	379	420	249*	254*	377	188*				209*	346	146*	3250
1.0	528*	849	361*	461*	706	323*	323*	495	234*	251*	405	178*		311	134*	194*	327	134*	3400
0.5	465*	841	319*	426*	760	298*	322*	556	221*	236*	379	173*	190*		135*	190*	311	3 *	3300
0	475*	768	327*	407*	690	285*	294*	505	213*	227*	339	164*				9 *	292	135*	3300
-0.5	528*	700	392*	401*	597	287*	302*	466	208*	233*		164*				212*	282	145*	3250
-1.0	618	674	356*	420*	552	280*	294*	386	209*								274	167*	3000

LIFT CAPACITIES	5 – STANDARD	DOZER. 230M	M RUBBER TRA	CKS. IIOOMM	DIPPER. NO A	TACHMENTS													16C-1
Load Point		1.5m			2.0m			2.5m			3.0m			3.5m			Capacity at m	aximum reach	
		Ē			8	÷			÷	Ē		ð		Ē	ļ		Ē	ŀ	
Height	Dozer Up	Dozer Down	Over Side	Dozer Up	Dozer Down	Over Side	Dozer Up	Dozer Down	Over Side	Dozer Up	Dozer Down	Over Side	Dozer Up	Dozer Down	Over Side	Dozer Up	Dozer Down	Over Side	Distance
m	kg	kg	kg	kg	kg	kg	kg	kg	kg	kg	kg	kg	kg	kg	kg	kg	kg	kg	mm
2.5							230	278*	294*							238	326*	328*	2800
2.0							239	291*	298*	212	307*	303*				227	311*	261	3250
1.5				330*	352*	347*	255	356*	352*	203	332*	327*				176	309*	235	3450
1.0	620	832*	781*	404	534*	527*	300	419*	4 *	263	355*	287	182	295*	224	182	295*	224	3500
0.5	437	926*	688	347	682*	518	290	477*	363	215	372*	272	182	298*	226	163	283*	212	3600
0	417	830*	640	330	674*	516	275	512*	359	200	371*	279	171	279*	230	171	279*	230	3500
-0.5	512	791*	737*	446	599*	443	319	451*	343	244	338*	278				182	267*	268*	3300
-1.0	493	658*	619*	356	486*	498*	285	378*	371*	210	267*	285*				184	256*	256*	3100

LIFT CAPAC	LIFT CAPACITIES – 230MM RUBBER TRACKS, 1800MM BOOM, 1100MM DIPPER, NO BUCKET.																								
Load Point	nt I.5m					2.0)m		2.5m				3.0m				3.5m				Capacity at maximum reach				
	ļ	ŀ	÷	÷Ð		ļ.	÷	÷	1 U		÷	÷	ļ.	<u>_</u>	÷	eĐ	<u>ll</u>	<u>l</u>	÷	÷	Į.	ļ	÷	÷	
Height	Extended	Retracted	Dozer Up	Dozer Down	Extended	Retracted	Dozer Up	Dozer Down	Extended	Retracted	Dozer Up	Dozer Down	Extended	Retracted	Dozer Up	Dozer Down	Extended	Retracted	Dozer Up	Dozer Down	Extended	Retracted	Dozer Up	Dozer Down	Distance
m	kg	kg	kg	kg	kg	kg	kg	kg	kg	kg	kg	kg	kg	kg	kg	kg	kg	kg	kg	kg	kg	kg	kg	kg	mm
2.5					387*	164	398*	304*	336*	155	313*	351*									301*	280*	346*	139	2690
2.0					379*	159	390*	329*	331*	255*	311*	315*	218	115	245*	420*					218	212	420*	115	3000
1.5					364*	151	374*	426*	383*	143	370*	400*	221	107	257*	386*					175	173	359*	87	3300
1.0	751*	305	827*	950*	452*	185	535*	621*	293	136	279	492*	263	97	215	424*	203*	80	170	364	203*	170	364*	80	3500
0.5	714	207	529	976*	492	167	377	742*	321	123	279	540*	218	100	216	437*	199*	74	167	348	199*	167	348*	74	3500
0	458	171	446	932*	357	146	350	733*	401	100	242	541*	202	95	195	4 *					170	165	331*	76	3400
-0.5	615	161	438	835*	327	125	314	631*	274	99	241	484*	197	100	197	359*					179	193	312*	86	3250
-1.0	392	209*	402	686*	263	125	287	555*	212	106	221	403*	183	92	196	298*					183	196	298*	92	3000
-1.5	396	214	406	464*	269	128	292	383*	269												236	255	342*	4	2200

÷ Lift capacity over front.

Lift capacity full circle.

ł

 Lifting capacities are based on ISO 10567, that is: 75% of minimum tipping load or 87% of hydraulic lift capacity, whichever is the less. Lifting capacities marked* are based on hydraulic capacity.
Lift capacities assume that the machine is on firm level ground and equipped with an approved lifting point.
A bucket must be fitted when lifting, the weight of this bucket must be deducted from the above lift capacities.
Lift capacities may be limited by local regulations. Please refer to your dealer. Notes:

LIFT CAPACIT	LIFT CAPACITIES – 230MM RUBBER TRACKS, 1800MM BOOM, 1100MM DIPPER, NO BUCKET.																					
Load Point	Load Point I.5m					2.0m				2.5m				3.()m		Capacity at maximum reach					
	<u>l</u>	10	Ē		Î.	1	Ē	÷	<u> </u>	<u>]</u>	Ē	÷	<u>i</u>				1	<u>l</u>	Ē	Ē		
Height	Extended	Retracted	Dozer Up	Dozer Down	Extended	Retracted	Dozer Up	Dozer Down	Extended	Retracted	Dozer Up	Dozer Down	Extended	Retracted	Dozer Up	Dozer Down	Extended	Retracted	Dozer Up	Dozer Down	Distance	
m	kg	kg	kg	kg	kg	kg	kg	kg	kg	kg	kg	kg	kg	kg	kg	kg	kg	kg	kg	kg	mm	
2.5									401*	270	404*	420*					401*	270	404*	420*	2500	
2.0									372*	363*	376*	396*	404*	224	392*	412*	404*	224	392*	412*	3000	
1.5					465	439*	479*	506*	432*	278	445*	460*	398*	211	397*	417*	367*	188	371*	394*	3250	
1.0	942*	496	952*	987*	698	380	694*	732*	522*	280	524*	550*	430*	228	430*	451*	296	187	316	396*	3400	
0.5	718*	443	766	985*	599	348	617	806*	437	275	443	585*	343	214	363	460*	286	191	303	378*	3300	
0	840*	463	902*	885*	573	349	581	753*	435	269	449	586*	346	215	346	437*	346*	189	361*	363*	3300	
-0.5	856*	410	799*	820*	642	306	606*	634*	505*	258	452*	463*	385*	204	345*	345*	323*	197	313*	318*	3250	
-1.0	616*	403	668*	668*	509	302	518*	518*	383*	251	372*	372*					296*	231	295*	294*	2900	
-1.5					403*	298	413*	308*									330*	252*	338*	252*	2230	

LIFT CAPACI	LIFT CAPACITIES – 230MM RUBBER TRACKS, 1800MM BOOM, 1100MM DIPPER, NO BUCKET.												I9C-I PC												
Load Point	nt I.5m					2.0)m			2.5	5m		3.0m				3.5m				Capacity at maximum reach				
	ļ	1 D	÷	÷Ð	l	ļ	Ē	÷		1	÷	÷	<u> </u>	1	÷	÷	ŀ	<u> </u>		÷	ŀ	j,	÷	÷	
Height	Extended	Retracted	Dozer Up	Dozer Down	Extended	Retracted	Dozer Up	Dozer Down	Extended	Retracted	Dozer Up	Dozer Down	Extended	Retracted	Dozer Up	Dozer Down	Extended	Retracted	Dozer Up	Dozer Down	Extended	Retracted	Dozer Up	Dozer Down	Distance
m	kg	kg	kg	kg	kg	kg	kg	kg	kg	kg	kg	kg	kg	kg	kg	kg	kg	kg	kg	kg	kg	kg	kg	kg	mm
2.5					520*	417	540*	439*	332*	319*	292*	301*									290*	277	270*	327*	2690
2.0					564*	410	586*	476*	334*	321*	297*	311*	373*	219	341	357*					373*	219	341	357*	3000
1.5					615*	396	634*	615*	402*	298	375*	392*	385*	220	356	375*					296	181	281	349*	3300
1.0	689*	430	837	962*	644*	407	613*	646*	494*	286	461*	482*	395*	218	380	398*	274	170	264	336*	274	170	264	336*	3500
0.5	665	417	789	986*	591	359	634	812*	451	273	454	575*	339	209	390	433*	267	165	272	344*	267	165	272	344*	3500
0	780	490	795	958*	566	359	599	769*	424	267	439	552*	257	205	353	438*					306*	170	328*	332*	3400
-0.5	918*	494	902*	920*	673*	359	590	724*	492*	272	432	532*	371*	214	378	392*					308*	191	313*	324*	3250
-1.0	701*	479	705*	788*	551*	350	559*	596*	424*	266	421*	442*	290*	248*	323*	334*					290*	248*	323*	334*	3000
-1.5	512*	476	480*	527*	460*	360	412*	428*													354*	298	348*	388*	2200

P5II NOISE/ VIBRATION					I5C-I / I6C-I / I8Z-I / I9C-I / I9C-I PC
Noise and Vibration		Uncertainty		Measurement conditions	
Noise at the operator station (LpA)	78 dB	(KpA)	± I dB	ISO 6396: 2008	
Noise emission from the machine (LWA)	93 DB	(KWA)	± I dB	ISO 6395: 1988	
Hand Arm Vibration (m/s²) Tracking duty Low Idle & Excavating duty	≤ 2.5	(K)	*	EN ISO 5349-2: 2001	Based upon a test cycle defined in SAE J 1166
Whole Body Vibration (m/s²)	0.41	(K)	0.21	ISO 2631-1: 1997	

* based on 50% uncertanity of measurement

÷ Lift capacity over front.

Lift capacity full circle.

ł


Notes:

Lifting capacities are based on ISO 10567, that is: 75% of minimum tipping load or 87% of hydraulic lift capacity, whichever is the less. Lifting capacities marked* are based on hydraulic capacity.
Lift capacities assume that the machine is on firm level ground and equipped with an approved lifting point.
A bucket must be fitted when lifting, the weight of this bucket must be deducted from the above lift capacities.
Lift capacities may be limited by local regulations. Please refer to your dealer.









ONE COMPANY, OVER 300 MACHINES.

Your nearest JCB dealer

Mini Excavator 15c-1/16c-1/18z-1/19c-1/19c-1 PC

Transport weight: 1479-1868kg Net engine power: 10.8kW

JCB Sales Limited, Rocester, Staffordshire, United Kingdom ST14 5JP. Tel: +44 (0)1889 590312 Email: salesinfo@jcb.com Download the very latest information on this product range at: www.jcb.com

©2009 JCB Sales. All rights reserved. No part of this publication may be reproduced, stored in a retrieval system, or transmitted in any form or by any other means, electronic, mechanical, photocopying or otherwise, without prior permission from JCB Sales. All references in this publication to operating weights, sizes, capacities and other performance measurements are provided for guidance only and may vary dependant upon the exact specification of machine. They should not therefore be relied upon in relation to suitability for a particular application. Guidance and advice should always be sought from your JCB Dealer. JCB reserves the right to change specifications without notice. Illustrations and specifications shown may include optional equipment and accessories. All images are correct at time of print. The JCB logo is a registered trademark of J C Bamford Excavators Ltd.







9999/6018 en-GB 04/18 Issue 2